KMR D Series Momentary Detect Switches





Specifications

Function	Momentary action
Contact Arrangement	1 make contact = SPST, N.O.
Terminals	Gullwing type for SMT

Mechanical Characteristics

Туре	Fce Forward (N)	Fce Return	Travel (mm)	Operating Life
KMR401G LFS	0.35≤Fce≤1.85N	0.15≤Fce≤1.65N	0.225 ±0.175	100,000

Electrical Characteristics

Maximum Power	1 VA
Maximum Voltage	32 VDC
Minimum Voltage	20 mVDC
Maximum Current	50 mA
Minimum Current	1 mA
Dielectric Strength	≥ 250 Vrms
Contact Resistance	≤ 100mΩ
Insulation Resistance	≥ 1 GΩ
Bounce Time	≤ 3 ms

Description

KMR D series is microminiature SMT top actuated detect switch. KMR D detect is an ultra-miniature detector switch with single normally open contact. The switch is ideal for IoT, consumer electronics and bluetooth devices.

Features & Benefits

- Ground pin
- Height 2.5 mm
- Compact size 4.6 x 2.8
- Momentary detect
- IP40

Applications

- Consumer electronics
- Bluetooth headset

Environmental Characteristics

Operating Temperature	-40°C to 85°C
Storage Temperature	-55°C to 85°C

Process

Soldering	Lead free reflow soldering process in accordance with IEC 61760-1.
Packaging	In reels of 6,000 pieces. External diameter 330 mm ± 2mm

Notes:Specifications listed above are for switches with standard options. For information on specific and custom switches, consult Customer Service Center

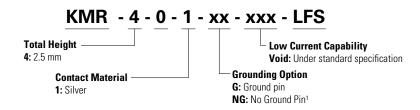


KMR D Series Momentary Detect Switches



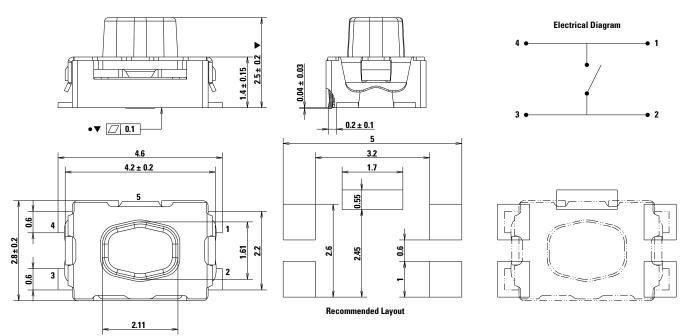
Ordering Number

To order, simply select desired option from each category and place in the appropriate box. Available options are shown and described on the next page. For additional options not shown in catalog, consult Customer Service Center.



Notes: 1. On request

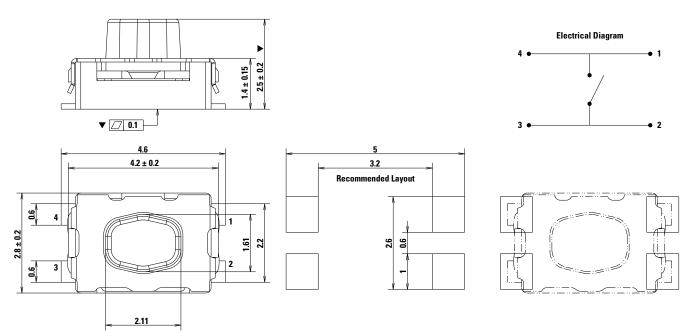
G - Ground Pin Dimensions (in mm)





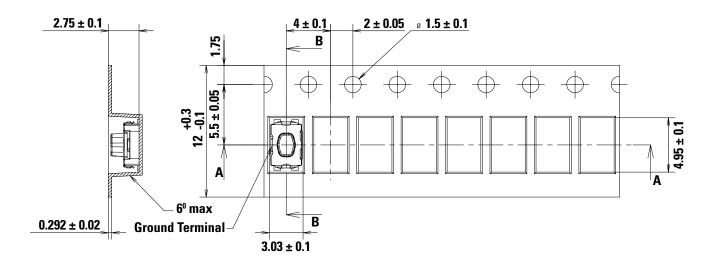


NG - No Ground Pin Dimensions (in mm)



Tape & Reel (in mm)





Disclaimer Notice - Information furnished is believed to be accurate and reliable. However, users should independently evaluate the suitability of and test each product selected for their own applications. Littleffuse products are not designed for, and may not be used in, all applications. Read complete Disclaimer Notice at https://www.littleffuse.com/disclaimer-electronics.

