



Features/Benefits

- 3 AMPS to 10 AMPS
- Illuminated LED
- Positive detent
- RoHS compliant

Typical Applications

- Instrumentation
- Industrial
- Office machines

c**Al**us UL 61058-1

Specifications

CONTACT RATING:

DM14 and DM24 Models:

GP (general purpose)

3 AMPS @ 125 V AC; 2 AMPS @ 250 V AC.

R (resistive)

3 AMPS 30 VDC 10,000 cycles

DM54 and DM64 Models:

GP (general purpose)

10 AMPS @ 125 V AC; 5 AMPS @ 250 V AC (UL).

R (resistive)

10 AMPS 30 VDC 10,000 cycles

ELECTRICAL LIFE: 10,000 make-and-break cycles at full load.

INSULATION RESISTANCE: $10^9 \Omega$ min.

DIELECTRIC STRENGTH: 1,000 Vrms min. @ sea level.

Materials

HOUSING: 6/6 nylon (UL94V-2), black. ACTUATOR: 6/6 nylon (UL94V-2), black.

MOVABLE CONTACTS: DM14 and DM24 Models: Copper, silver plated. DM54 and DM64 Models: Coin silver, silver plated.

STATIONARY CONTACTS & TERMINALS: Copper or brass,

silver plated.

LED TERMINALS: Brass, unplated.

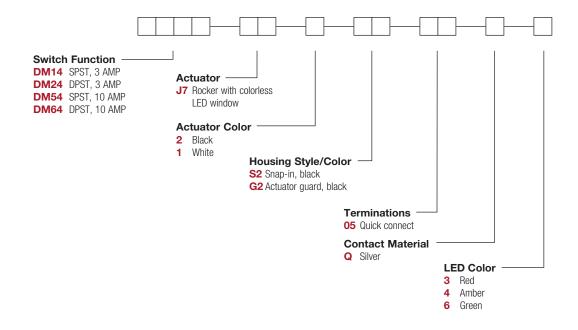
CONTACT SPRING: Music wire or stainless steel. OPERATING TEMPERATURE: -20°C to +65°C

NOTE: Any models supplied with Q contact material are RoHS compliant.

NOTE: Specification and materials listed above are for standard switches. For information on specific and custom switches, consult Customer Service Center.

Build-A-Switch

To order, simply select desired option from each category and place in the appropriate box. Available options are shown and described on pages G-70 and G-72. For additional options not shown in catalog, consult Customer Service Center.



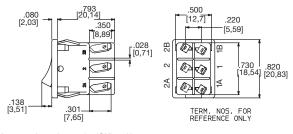


Dimensions are shown: Inches (mm) Specifications and dimensions subject to change

Miniature Illuminated Power Rocker Switches

			SWITCH FUNCTION		CONNECTED TERMINALS		
			POS. 1	POS. 2	POS. 1	POS. 2	
NO. POLES	MODEL NO.	AMP RATING*	4		4		SCHEMATIC
SP	DM14	3	ON	OFF	1-1A	OPEN	3 🛂
	DM54	10					SPST 1 1A 4
	DM24	3	ON	OFF	1-1A, 2-2A	OPEN	1 2 3 1 N
DP	DM64	10					DPST 1A 2A 4

DPDT



Actuator shown in pos. 1 – 'ON' position. SPST MODELS (D M14 & DM54) OMIT TERM INALS 2 & 2A.

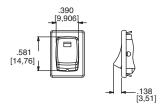
Part number shown: DM24J72S205Q3

^{*} RATINGS: see page G-69.



ACTUATOR ----

J7 ROCKER WITH COLORLESS LED WINDOW

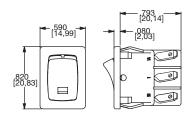


OPTION CODE	ACTUATOR COLOR				
2	BLACK				
1	WHITE				

NOTE: Other colors available, consult Customer Service Center.

HOUSING STYLE/COLOR

\$2 SNAP-IN, BLACK



NOTE: Housing finish: matte. Other colors available, consult Customer Service Center.

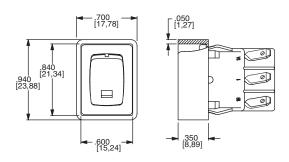


Dimensions are shown: Inches (mm) Specifications and dimensions subject to change

Miniature Illuminated Power Rocker Switches

HOUSING STYLE/COLOR

G2 ACTUATOR GUARD, BLACK





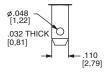
'S2' & 'G2' housing style

NOTE: Blank insert available for SP models only, see page H-80.

PANEL THICKNESS	DIM 'A' 'S2' & 'G2' HOUSING STYLES	DIM 'A' with 'G2' option SP MODELS ONLY		
.030049 (0,76) (1,24)	0.756 (19,20)	0.764 (19,41)		
.049079 (1,24) (2,01)	0.764 (19,41)	0.780 (19,81)		
.079118 (2,01) (3,00)	.780 (19,81)	n/a		

TERMINATIONS

05 QUICK CONNECT



CONTACT MATERIAL

OPTION CODE	CONTACT AND TERMINAL MATERIAL		RATINGS			
Q	SILVER 1,2	DOWED	DM14, DM24:	GP (general purpose)	3 AMPS @ 125 V AC; 2 AMPS @ 250 V AC.	
		POWER		R (resistive)	3 AMPS 30 VDC 10,000 cycles	
			DM54, DM64:	GP (general purpose)	10 AMPS @ 125 V AC; 5 AMPS @ 250 V AC.	
				R (resistive)	10 AMPS 30 VDC 10,000 cycles	

^{*} Note: See Technical Data section of this catalog for RoHS compliant and compatible definitions and specifications.

² STATIONARY CONTACTS & TERMINALS: Copper or brass, silver plated.

NOTE: Any models supplied with Q contact material are RoHS compliant.



LED COLOR

							RECOMMENDED RESISTOR @ VOLTAGE		
	OPTION CODE	LED COLOR	FORWARD V _{FD}	CURRENT L _{LED}	REVERSE V _R	INTENSITY M _{CD}	5V	12V	24V
ĺ	3	Red	2.1	10	4V	1.6 typ.	270	1K	2.2K
	4	Amber	2.2	20	4V	2.5 typ.	150	510	1.2K
	6	Green	2.1	20	4V	2.0 typ.	150	510	1.2K

G-72



Dimensions are shown: Inches (mm) Specifications and dimensions subject to change



¹ MOVABLE CONTACTS: DM14 and DM24 models: Copper, silver plated. DM54 and DM64 models: Coin silver, silver plated.

G

DM Series

Miniature Illuminated Power Rocker Switches

AVAILABLE HARDWARE

Blank Insert

.820
.080
(20,83)
.220
(5,59)
.730
.822
.822
.20,88)



PART NO. 057190200

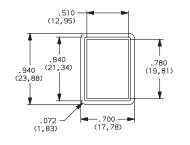
Material: Zinc nylon 6/6 Finish: Matte

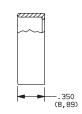
PART NO. 599D02000

Material: 6/6 Nylon Finish: Matte

Recessed Bracket

Actuator Guard





PART NO. 104C22000

Material: PBT thermoplastic Finish: Matte

